

Service scolarité

REQUEST FOR UNIVERSITY RESIDENCE HOUSING

Students of foreign nationality whose duration of studies is at least 1 year

First request - readmission request - renewal

IMPORTANT

New terms will take effect on September 1, 2020. International students must apply for accommodation from the https://trouverunlogement.lescrous.fr/ platform from July 9, and no later than July 29.

TO DO IMPERATIVELY

- 1. Inform the Student Affairs department of your school of your wish to be housed in a university residence before July 22, 2020.
- 2. Having subscribed to the Visale guarantee: https://www.visale.fr/ which offers students a free rental deposit, without means test guide -
- 3. The visa-visale that will be issued to you must cover the rental contract period.
- 4. Collect from your Student Affairs department the document entitled: "Certificate of admission to Grenoble INP".

The allocation of accommodation is subject to these steps.

TO KNOW

- Admissions are effective from September 1st. You must have paid the September rent by September 10th at the latest. Otherwise, the accommodation will be allocated to another student.
- If you are unable to occupy your accommodation by September, you must promptly inform the residence. Rent remains due for the duration of the vacancy.

STEPS TO FOLLOW

FIRST REQUEST

Inform your school Student Affairs departement of your wish to be housed in a university residence

- 1. Create an account on messervices.etudiant.gouv.fr
- 2. Identify yourself on the platform trouverunlogement.lescrous.fr and file your housing wishes
- 3. File a Visale bond request
- 4. Collect from your Student Affairs department the document entitled: « Certificate of admission to Grenoble INP ».

Please note this document will only be given to you on presentation of the « visa-visale »

5. Present this certificate to your residence reception desk.



Service scolarité

READMISSION REQUEST

You occupied an accommodation in 2019/2020 and benefited from a Crous / Grenoble INP accommodation certificate and have returned your keys.:

Inform your school Student Affairs department of your wish to be REHOUSED in a university residence

- 1. Identify yourself on the platform <u>trouverunlogement.lescrous.fr</u> with the user ID created on <u>messervices.etudiant.gouv.fr</u> and file your housing wishes
- 2. File a Visale bond request
- 3. Collect from your Student Affairs department the document entitled: « Certificate of admission to Grenoble INP »

<u>Please note this document will only be given to you on presentation of the « visa-visale » and of a receipt</u> justifying that you are up to date in the payment of your rents

4. Present this certificate to your residence reception desk.

RENEWAL

You occupied an accommodation in 2019/2020 and benefited from a Crous / Grenoble INP accommodation certificate for this period and you have renewed your accommodation file, according to the calendar provided by your residence.

Inform your school Student Affairs department that you benefit from a room in a university residence

- 1. File a Visale bond request
- 2. Collect from your Student Affairs department the document intitled : « Certificate of admission to Grenoble INP ».

<u>Please note this document will only be given to you on presentation of the « visa-visale » and of a receipt justifying that your are up to date in the payment of your rents</u>

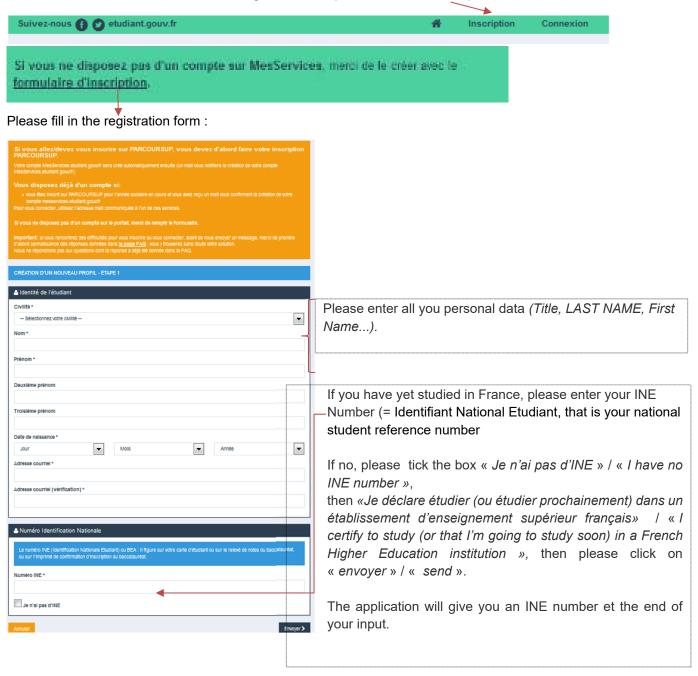
3. Present this certificate to your residence reception desk



"TROUVER UN LOGEMENT " / " TO FIND A HOUSING "

INPUT HELP FOR « CREATION D'UN COMPTE » / « CREATION OF AN ACCOUNT »

Please connect on messervices.etudiant.gouv.fr, then please click on « Inscription »



In order to ensure the authenticity of the e-mail address you have filled in, you will receive a <u>verification code</u> that you need to enter in the registration form

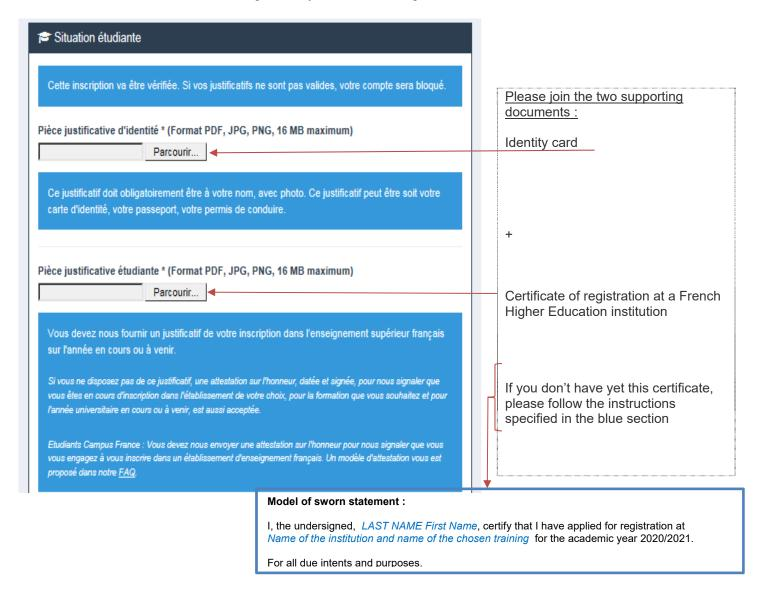




"TROUVER UN LOGEMENT " / " TO FIND A HOUSING "

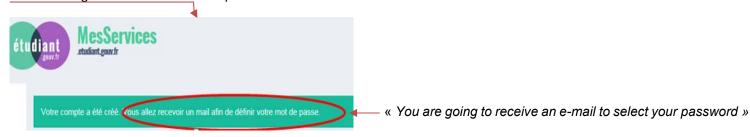
INPUT HELP FOR « CREATION D'UN COMPTE » / « CREATION OF AN ACCOUNT »

Please fill in the rest of the form following carefully the instructions given on the screen.



Please date and sign your letter before uploading it, then please click on « *envoyer* » / « *send* » in order to complete your registration.

The following screen below comes up:



Please click on the link you have received by e-mail in order to select your password, then please click on « enregistrer » / « save ».

You'll use this account as your identifier in order to connect to https://trouverunlogement.lescrous.fr/